# Pathfinder Elementary 1<sup>st</sup> and 2<sup>nd</sup> Grade Open House







# Pathfinder Staff

<u>Principal</u>

Ms. Ferris

Office Staff

Mrs. Franks

Mrs. Maike

**Counselor:** 

Mrs. Schumacher, MSW

**Behavior Interventionist:** 

Mr. Wosinski

#### **First Grade**

Mrs. Christofferson

Ms. Berry

Mrs. McClernan

Miss Daudlin

Ms. Small

Mrs. Burch

Miss Knuver

#### **Second Grade**

Mr. Karnemaat

Mr. Parker

Mrs. Voyt

Mrs. Nestle

Mrs. Kessler

Mr. Schulz





# WHY are we HERE?

#### **FPS CORE VALUES**

#### We believe:

- Schools exist for the benefit of all students
- All students have a capacity to learn
- Students learn and exhibit intelligence in many ways
- Students learn best in a caring, safe and orderly environment
- Learning is life long and is the cooperative responsibility of students, staff, parents and community
- Learning is enhanced when decisions are based on quality research and best practice for all students
- Quality schools are a strength of the community

"Fremont Public Schools will provide a student centered, learning focused, environment for all students so they may become world ready."

# ELA: Reading Block

Reader's Workshop is made up of literacy stations your child will participate in to develop stronger skills as a reader and writer.



Read to Self & Listen to Read



Guided Reading



**Word Work** 




Work on Writing






# Fountas & Pinnell Text Levels First Grade

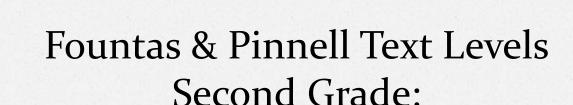
#### Beginning of 1st Grade text:



#### End of 1st grade text:




Your child will be assessed throughout the year to determine his/her independent, instructional and frustration reading levels.



#### Beginning of 2<sup>nd</sup> grade:

# Long ago, Turtle lived in a small pond. He was very happy. He had everything a turtle could want.

#### End of 2<sup>nd</sup> grade:



The man with the yellow hat stayed to talk with the manager. "You can look around," he told George, "but stay out of trouble."

Students will practice choosing "just right" books to help them grow as readers to practice fluency and comprehension during language arts activities.





# Writer's Workshop

- Every child will:
  - write true stories about their lives throughout the year.
  - write about a topic to teach others. (informational text)
  - share an opinion about why they like or dislike something. (opinion)
  - Write for 30 minutes per day on their own



Student working on her "All About Horses" informational writing piece





# Math Curriculum

- Everyday Math 4 is the curriculum used K-5.
- Mands-on manipulatives, weekly math talks, and application of knowledge strengthen students' understanding of concepts and increase their ability to use math in everyday situations.

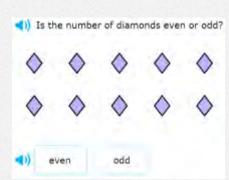


Students working together to solve addition equations using a number line.



https://www.ixl.com/

- Web-based program that students can access at school and home.
- Math & Language Arts skill practice on specific areas of need.
  - Support and extend skill acquisition
  - Adjusts to student ability
  - Tracks student progress
- Aligned to Michigan State Standards



You will receive a letter containing your child's login information during the first two weeks of school.

# First Grade

#### Science:

Earth's Place in the Universe

### **Social Studies:**

Economics, Geography, History, and Civics.





## Science:

Water

## **Social Studies:**


Maps, Fremont Community History, Government and Businesses

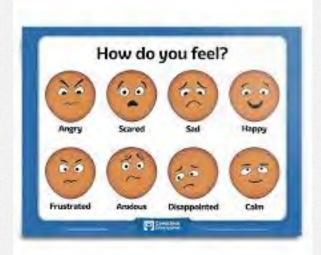






At Pathfinder, we teach our students how to behave and solve problems in a positive way.









# "The Pack" Behavior Expectation Matrix

xpectations	Assemblies	Bathrooms	Bus	Cafeteria	Computer Lab	Hallways	Library	Office	Playgrounds
Pride my personal best at all times	Participate     Use best behavior     Listen     Follow directions	Return     quickly and     quietly to     class     Follow     directions	Be friendly and polite     Follow directions	Eat your own food     Inside voices     Follow directions	<ul><li> Take part</li><li> Keep trying</li><li> Follow directions</li></ul>	Smile and say hello     Follow directions	Choose a just right book     Follow directions	Keep trying     Be friendly and polite     Work to solve problems     Follow directions	Be a friend     Follow directions
Attitude nave in a positive way	Raise your hand     Listen and do	• Respect others privacy	Use nice words Help others	<ul><li>Wait your turn</li><li>Use nice words</li><li>Help others</li></ul>	<ul> <li>Wait your turn</li> <li>Raise hand for help</li> </ul>	Smile and say hello	<ul><li>Be calm</li><li>Use a quiet voice</li><li>Enter and exit quietly</li></ul>	<ul><li>Stay calm</li><li>Wait your turn</li><li>Quiet voices</li></ul>	Use nice words     Include     everyone
Citizenship what is right and ake choices that are safe	Enter and exit quietly     Listen quietly     Sit on pockets     Hands and feet to self	Report     unsafe     behavior     Go, flush,     wash hands	Walk to and from bus     Get on and off slowly     Report unsafe behavior     Backpack ready     Back on back and seat on seat	Walk     Stay seated     Clean up     after your     self     Raise hand     for help	Walk     Chairs flat     on floor     Quiet voices     Care for     computer     equipment     Honor     technology     agreement	<ul> <li>Hands and feet to self</li> <li>Walk quietly</li> <li>Hands off the walls</li> <li>Pass on the right</li> <li>Stay in line</li> </ul>	Hands and feet to self     Return books on time     Treat books with care     Use book sticks	Hands and feet to self     Follow directions	<ul> <li>Hand and feet to self</li> <li>Line up quietly</li> <li>Stay in boundaries</li> <li>Use equipment the right way</li> <li>Play fair</li> <li>Take turns</li> </ul>
Kindness at others the way ant to be treated	Enter and exit quietly     Let others enjoy the assembly	Wait your turn     Quiet voice	Be polite     Hands and feet to self     Listen to the driver	Wait your turn     Keep hands and feet to self	Quiet voice     Hand and feet to self     Headphones on	Quiet voice and feet     Hands and feet to self     No talking	Respect others so they may read     Wait your turn     Politely ask for help	Stay calm     Say please and thank you	<ul><li> Take care of trash</li><li> Follow rules</li></ul>



# Wolfy Packer Picks & Packer of the Week




- School-Wide Positive Behavior Support
- Pack Pick Ticket is issued to any student who is "caught" following PACK expectations or who goes above and beyond at any point during their school day.
- Students turn in tickets to be entered in a random, daily drawing for a prize.
- Every week a child from every classroom is identified as "Packer of the Week." He/she receives a certificate, pencil, and a picture with Wolfy and Ms. Wood.



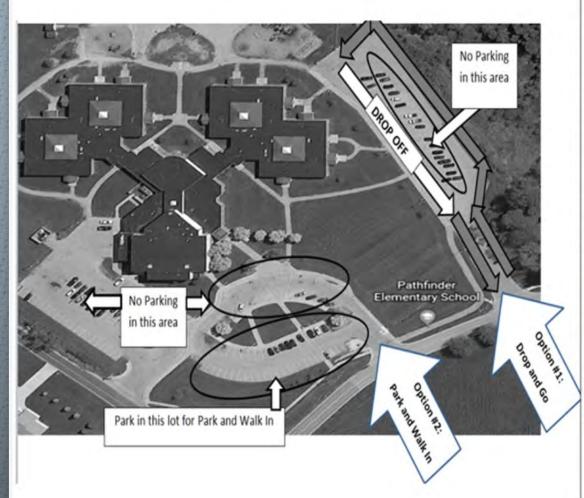
# Conscious Discipline

- A revolutionary approach to social-emotional learning
- 7 Skills:
  - Composure
  - Encouragement
  - Assertiveness
  - Choices
  - Positive Intent
  - Empathy
  - Consequences





#### **Morning Drop Off Options**



#### Option 1: Drop and Go

Enter East Parking Lot off from 44th St.

Stay to the right and drive around.

Watch for instruction from traffic helper,

Park along the sidewalk and drop off student on the sidewalk side of vehicle.

If student needs to get out on traffic side of vehicle, an adult must get out and escort them around to the sidewalk.

Students will walk to recess or around the front of the building for breakfast.

#### Option 2: Park and Walk In

Enter Front Parking Lot off from 44th St.

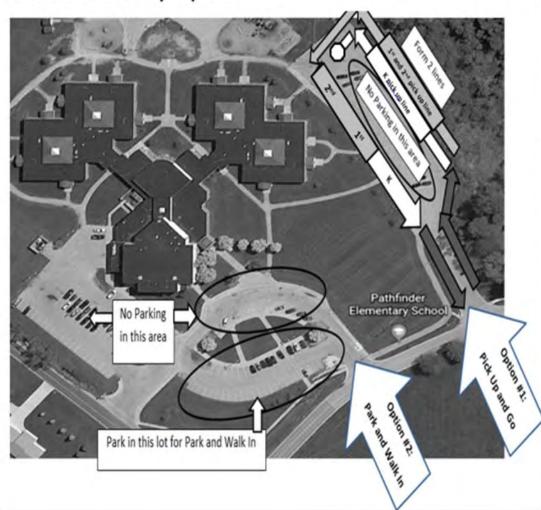
Park vehicle in front lot.

Walk student to front doors located by the flag.

FOR THE SAFETY AND SECURITY OF ALL STUDENTS, PLEASE FOLLOW ALL DROP OFF PROCEDURES.

IF YOU HAVE QUESTIONS, CONTACT THE OFFICE AT 924-7230.

#### Afternoon Pick Up Options



#### Option 1: Pick Up and Go

Enter East Parking Lot off from 44th St.

Form 2 Lines.

1<sup>st</sup> and 2<sup>nd</sup> pick up (Gray Outside Line): In this line continue around to 1<sup>st</sup> and 2<sup>nd</sup> grade pick up areas.

K pick up: (White Inside Line): In this line, stop and wait for Mr. K to give directions. (See stop sign shape on map)

If you have more than one student to pick up, head to the youngest students pick up area.

Students should entervehicle on sidewalk side of vehicle.

If student needs to get in on traffic side of vehicle, an adult must get out and escort them around to the vehicle.

Merge lines on the way out.

#### Option 2: Park and Walk In

Enter Front Parking Lot off from 44th St.

Park vehicle in front lot.

Walk student to front doors located by the flag. Students will be in music room until 3:05, then office.

FOR THE SAFETY AND SECURITY OF ALL STUDENTS, PLEASE FOLLOW ALL PICK UP PROCEDURES.

IF YOU HAVE QUESTIONS, CONTACT THE OFFICE AT

924-7230.





# Resources

http://www.fremont.net/

https://www.facebook.com/fpspfmi/

"Like" us on Facebook to view pictures and receive updates on all of the exciting things happening at Pathfinder!

Principal: Ms. Ferris

jferris@fremont.net

Administrative Assistants:

Mrs. Franks

cfranks@fremont.net

Mrs. Maike

cmaike@fremont.net

# We look forward to a GREAT year!



Thank you for attending Open House.