## Pathfinder Elementary Kindergarten Open House

Fremont Public Schools 2019-20







#### Kindergarten Team

Mrs. Sanborn
Mrs. Johnson
Ms. Hall
Mrs. Vanderhoof (Quick)
Miss McLeod (Rasmussen)
Miss Schwartz

**Principal** 

Miss Schlaack

Mrs. Ferris

**Administrative Assistant** 

Mrs. Franks

Office Secretary

Mrs. Maike

## Fremont Public Schools





### **MISSION:**

Student Centered-Learning Focused-World Ready



## ELA: Reading Workshop

Your child will learn and apply knowledge on a daily basis during literacy stations.



Read to Self/ Listen to Read



IXL ELA on iPad



Guided Reading



Work on Writing





## Fountas & Pinnell Text Levels Kindergarten

#### Beginning of year



# I can eat with my bear.

### Middle of year

The big dog ate the big cookie.

"Look at the cloud," said Kate.

"It looks like a bird."

End of year

Then Dog saw

Mouse and Frog
in the pool.

"I am too hot,"
said Dog.

Your child will be assessed throughout the year to determine his/her independent, instructional and frustration reading levels. They will learn how to choose "just right" books to practice fluency and comprehension during Daily 5 activities.



- Web-based program that students can access at school and home.
- Practice on specific areas of need.
  - Support and extend skill acquisition
  - Adjusts to student ability
- Tracks student progress
- Aligned to Michigan State Standards

How many ladybugs are there?

1 2 3

https://www.ixl.com/

You will receive a letter containing your child's login information after the first few weeks of school.



- Every child will:
  - write true stories about their lives throughout the year.
  - write about a topic to teach others. (informational text)
  - share an opinion about why they like or dislike something. (opinion)
  - Write for 15 minutes per day on their own



Student working on her "All About Horses" informational writing piece

## Math Curriculum

• We use the Everyday Math 4 Curriculum and are beginning our third year of implementing the "Math Daily 3" center rotation model in Kindergarten.









# Science & Social Studies







## Next Generation Science Standards (NGSS)

- Engineering, Technology, and Applications of Science: ask questions, make observations and gather information; conduct simple experiments
- Physical Science: position relative to other objects and forces like pushing and pulling
- Life Science: basic requirements of life (air, water, food, and in some cases light / shelter is a factor for animals and humans)
- Earth and Space Sciences: seasons and weather; human impact on environment,



- Distinguish between yesterday, today, and tomorrow
- Recognize that maps represent places
- Describe ways people use the environment to satisfy their human needs and wants
- Identify our country's flag as an important symbol of the United States
- Explain why people do not have the right to do whatever they want
- Describe situations where they have demonstrated selfdiscipline, responsibility and citizenship
- Identify classroom issues and solutions that are fair for all and those where fair means everyone gets what they need, not necessarily the same thing.





Broeign I will be a part of the PACK Pride - I will do my personal best at all times. Attitude - I will behave in a Citizenship - I will do what is Aal Ilath Kindness - I will treat others the Beilt treated. Way that I want to bem





## "The Pack" Behavior Expectation Matrix

xpectations	Assemblies	Bathrooms	Bus	Cafeteria	Computer Lab	Hallways	Library	Office	Playgrounds
Pride my personal best at all times	<ul><li>Participate</li><li>Use best behavior</li><li>Listen</li><li>Follow directions</li></ul>	Return     quickly and     quietly to     class     Follow     directions	<ul><li>Be friendly and polite</li><li>Follow directions</li></ul>	Eat your own food     Inside voices     Follow directions	Take part Keep trying Follow directions	Smile and say hello     Follow directions	Choose a just right book     Follow directions	<ul> <li>Keep trying</li> <li>Be friendly and polite</li> <li>Work to solve problems</li> <li>Follow directions</li> </ul>	<ul><li>Be a friend</li><li>Follow directions</li></ul>
Attitude have in a positive way	<ul><li>Raise your hand</li><li>Listen and do</li></ul>	Respect others privacy	Use nice words     Help others	<ul><li>Wait your turn</li><li>Use nice words</li><li>Help others</li></ul>	Wait your turn     Raise hand for help	Smile and say hello	Be calm     Use a quiet voice     Enter and exit quietly	<ul><li>Stay calm</li><li>Wait your turn</li><li>Quiet voices</li></ul>	Use nice words Include everyone
Citizenship what is right and ake choices that are safe	Enter and exit quietly     Listen quietly     Sit on pockets     Hands and feet to self	Report     unsafe     behavior     Go, flush,     wash hands	Walk to and from bus     Get on and off slowly     Report unsafe behavior     Backpack ready     Back on back and seat on seat	<ul> <li>Walk</li> <li>Stay seated</li> <li>Clean up after your self</li> <li>Raise hand for help</li> </ul>	Walk     Chairs flat     on floor     Quiet voices     Care for     computer     equipment     Honor     technology     agreement	<ul> <li>Hands and feet to self</li> <li>Walk quietly</li> <li>Hands off the walls</li> <li>Pass on the right</li> <li>Stay in line</li> </ul>	Hands and feet to self     Return books on time     Treat books with care     Use book sticks	Hands and feet to self     Follow directions	<ul> <li>Hand and feet to self</li> <li>Line up quietly</li> <li>Stay in boundaries</li> <li>Use equipment the right way</li> <li>Play fair</li> <li>Take turns</li> </ul>
Kindness at others the way ant to be treated	Enter and exit quietly     Let others enjoy the assembly	<ul><li>Wait your turn</li><li>Quiet voice</li></ul>	<ul> <li>Be polite</li> <li>Hands and feet to self</li> <li>Listen to the driver</li> </ul>	<ul> <li>Wait your turn</li> <li>Keep hands and feet to self</li> </ul>	<ul><li> Quiet voice</li><li> Hand and feet to self</li><li> Headphones on</li></ul>	<ul><li> Quiet voice and feet</li><li> Hands and feet to self</li><li> No talking</li></ul>	Respect others so they may read     Wait your turn     Politely ask for help	<ul><li>Stay calm</li><li>Say please and thank you</li></ul>	Take care of trash Follow rules



## Wolfy Packer Picks & Packer of the Week




- School-Wide Positive Behavior Support
- Pack Pick Ticket is issued to any student who is "caught" following PACK expectations or who goes above and beyond at any point during their school day.
- Students turn in tickets to be entered in a random, daily drawing for a prize.
- Every week a child from every classroom is identified as "Packer of the Week." He/she receives a certificate, pencil, and a picture with Wolfy and Mrs. Ferris



## Conscious Discipline

#### 7 Skills Taught in Each Classroom:

- Composure
- Encouragement
- Assertiveness
- Choices
- Positive Intent
- Empathy
- Consequences











## Conscious Discipline

Conscious Discipline is a tool used within the classrooms to support the instruction and growth of social-emotional skills.

It follows the belief that children need to be taught the skills used to relate and interact with others along with how to manage their own emotions.

These skills are not human nature, but rather learned behaviors and coping skills.

Conscious Discipline is integrated into the everyday running of the classroom helping to establish routines and supporting students in their academic growth.

### KICKSTART TO CAREER

Newaygo County

- \$50 savings account for kindergartners enrolling fall 2018-2027
- Opportunity to earn \$50 more each year
- Funds support education or career planning upon high school graduation

For more details, visit kickstarttocareer.org.

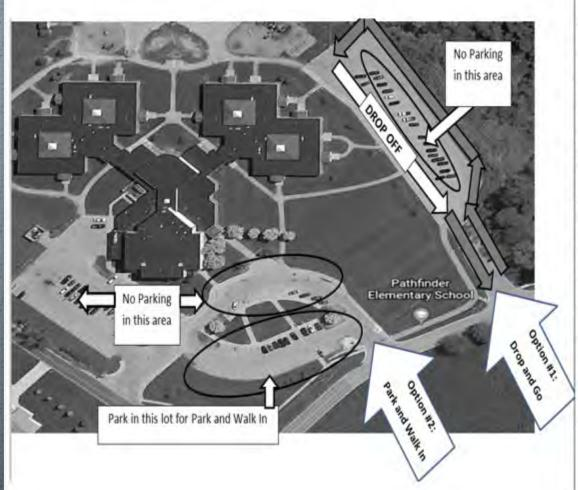








#### **Morning Drop Off Options**



#### Option 1: Drop and Go

Enter East Parking Lot off from 44th St.

Stay to the right and drive around.

Watch for instruction from traffic helper.

Park along the sidewalk and drop off student on the sidewalk side of vehicle.

If student needs to get out on traffic side of vehicle, an adult must get out and escort them around to the sidewalk.

Students will walk to recess or around the front of the building for breakfast.

#### Option 2: Park and Walk In

Enter Front Parking Lot off from 44th St.

Park vehicle in front lot.

Walk student to front doors located by the flag.

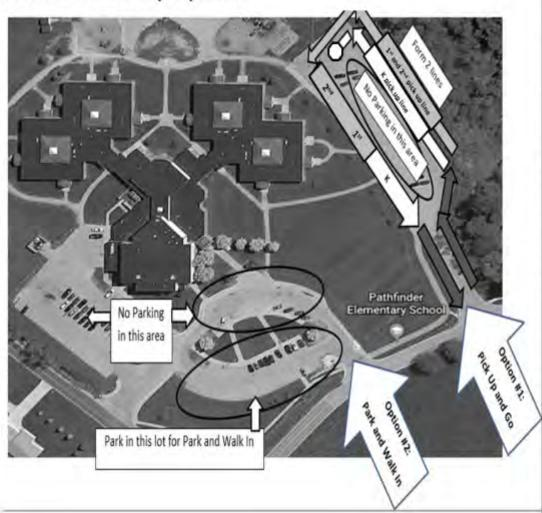
FOR THE SAFETY AND SECURITY OF ALL STUDENTS, PLEASE FOLLOW ALL DROP OFF PROCEDURES.

IF YOU HAVE QUESTIONS, CONTACT THE OFFICE AT 924-7230.





#### Afternoon Pick Up Options



#### Option 1: Pick Up and Go

Enter East Parking Lot off from 44th St.

Form 2 Lines.

1<sup>st</sup> and 2<sup>rd</sup> pick up (Gray Outside Line); in this line continue around to 1<sup>st</sup> and 2<sup>rd</sup> grade pick up areas.

K pick up: (White Inside Line): In this line, stop and wait for Mr. K to give directions. (See stop sign shape on map)

If you have more than one student to pick up, head to the youngest students pick up area.

Students should entervehicle on sidewalk side of vehicle.

If student needs to get in on traffic side of vehicle, an adult must get out and escort them around to the vehicle.

Merge lines on the way out.

#### Option 2: Park and Walk In

Enter Front Parking Lot off from 44th St.

Park vehicle in front lot.

Walk student to front doors located by the flag. Students will be in music room until 3:05, then office.

FOR THE SAFETY AND SECURITY OF ALL STUDENTS, PLEASE FOLLOW ALL PICK UP PROCEDURES.

IF YOU HAVE QUESTIONS, CONTACT THE OFFICE AT

924-7230.





https://www.facebook.com/fpspfmi/

Please consider following the learning and growing of our school family on Facebook!

## Resources

http://www.fremont.net/

Principal: Mrs. Ferris

jferris@fremont.net

**Administrative Assistants:** 

Mrs. Franks Mrs. Maike

<u>cfranks@fremont.net</u> <u>cmaike@fremont.net</u>

School Social Worker: Deb Schumacher

dschumacher@fremont.net

Behavior Interventionist: Ed Wosinski

ewosinski@fremont.net

## We are looking forward to a GREAT year!



Thank you for attending Kindergarten Open House!